



Salix matsudana 'Tortuosa' Corkscrew Willow¹

Edward F. Gilman and Dennis G. Watson²

INTRODUCTION

A small to medium-sized, upright spreading tree of about 30 feet in height with a 15-foot-spread, the main ornamental feature of this plant is the contorted and twisted branches and twigs (Fig. 1). Branches arise from the trunk at an acute angle and grow up almost parallel to the trunk before they curve back to the horizontal. The winter branch pattern is most interesting and probably accounts for the popularity of the tree.

GENERAL INFORMATION

Scientific name: Salix matsudana 'Tortuosa' Pronunciation: SAY-licks mat-soo-DAY-nuh Common name(s): Corkscrew Willow, Pekin Willow, Hankow Willow Family: Salicaceae USDA hardiness zones: 4B through 8A (Fig. 2) Origin: not native to North America Uses: Bonsai; specimen; no proven urban tolerance Availability: somewhat available, may have to go out of the region to find the tree

DESCRIPTION

Height: 25 to 35 feet Spread: 15 to 20 feet Crown uniformity: symmetrical canopy with a regular (or smooth) outline, and individuals have more or less identical crown forms Crown shape: oval; upright Crown density: moderate Growth rate: fast




Figure 1. Middle-aged Corkscrew Willow.

Texture: fine

Foliage

Leaf arrangement: alternate (Fig. 3) Leaf type: simple Leaf margin: serrate

1. This document is adapted from Fact Sheet ST-577, a series of the Environmental Horticulture Department, Florida Cooperative Extension Service, Institute of Food and Agricultural Sciences, University of Florida. Publication date: October 1994.

2. Edward F. Gilman, associate professor, Environmental Horticulture Department; Dennis G. Watson, associate professor, Agricultural Engineering Department, Cooperative Extension Service, Institute of Food and Agricultural Sciences, University of Florida, Gainesville FL 32611.

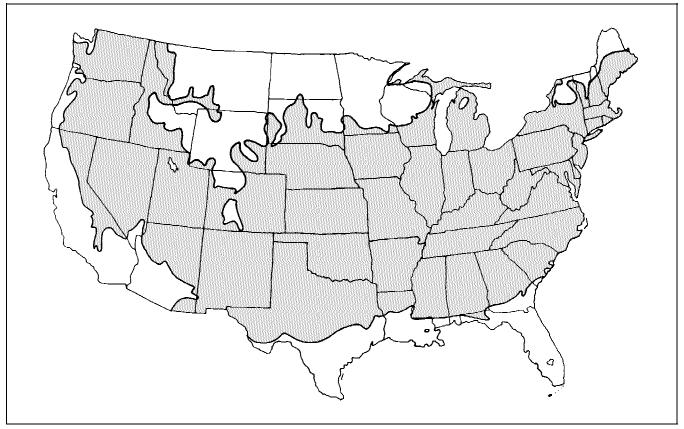


Figure 2. Shaded area represents potential planting range.

Leaf shape: lanceolate; linear Leaf venation: pinnate Leaf type and persistence: deciduous Leaf blade length: 2 to 4 inches Leaf color: green Fall color: yellow Fall characteristic: showy

Flower

Flower characteristics: inconspicuous and not showy

Fruit

Fruit length: < .5 inch
Fruit covering: dry or hard
Fruit characteristics: does not attract wildlife;
inconspicuous and not showy; fruit, twigs, or foliage
cause significant litter</pre>

Trunk and Branches

Trunk/bark/branches: bark is thin and easily damaged from mechanical impact; routinely grown with, or trainable to be grown with, multiple trunks; grow mostly upright and will not droop; not particularly showy; tree wants to grow with several trunks but can be trained to grow with a single trunk; no thorns

Pruning requirement: requires pruning to develop strong structure

Breakage: susceptible to breakage either at the crotch due to poor collar formation, or the wood itself is weak and tends to break

Current year twig color: brown; gray Current year twig thickness: thin

Culture

Light requirement: tree grows in part shade/part sun; tree grows in full sun Soil tolerances: clay; loam; sand; acidic; occasionally wet; alkaline; well-drained Drought tolerance: moderate Aerosol salt tolerance: high Soil salt tolerance: good

Other

Roots: surface roots are usually not a problem **Winter interest:** tree has winter interest due to unusual form, nice persistent fruits, showy winter trunk, or winter flowers




Figure 3. Foliage of Corkscrew Willow.

Outstanding tree: not particularly outstanding Invasive potential: little, if any, potential at this time Verticillium wilt susceptibility: not known to be susceptible

Pest resistance: very sensitive to one or more pests or diseases which can affect tree health or aesthetics

USE AND MANAGEMENT

The tree makes a nice accent or specimen in a residential or commercial landscape but does not have the long-life needed for a permanent street tree. The tree has the same undesirable features of other willows including weak wood and insect problems. Weak branch crotches can make the tree fairly prone to breakage as it grows older. Also very prone to trunk and branch decay initiated by mechanical injuries. Like many willows, this one does best in moist areas but will tolerate some drought. Surface roots can be a problem as the tree grows older. Locate carefully since it is usually short-lived with aggressive roots and breaks apart as it gets older. Not for general planting but can be used for an occasional specimen.

The cultivar 'Pendula' has a fine-texture weeping form reminiscent of a water garden. Plant it near water to create a quieting effect. Other cultivars exist with different canopy forms and foliage variations.

The tree is propagated by cuttings.

Pests

Aphids cause deposits of honeydew on lower leaves. Spraying large trees may not be necessary as predatory insects will bring the aphid population down.

Gypsy moth enjoys eating willows.

Imported willow leaf beetles are metallic blue and the larvae are black. The larvae do most of the feeding on leaves. The adults eat the entire leaf while larvae skeletonize the leaves. There are two generations per year. Damage is usually not severe enough to warrant control. Lace bugs cause mottling and yellowing of the leaves. The insects are small, found under the leaves, and have transparent wings with dark veins.

Poplar and willow borer in the trunk may be serious on newly planted trees. In spring the insects expel frass through openings in the trunk. The frass clings to the bark. Irrigate willows until well established.

Diseases

Usually none are serious enough to warrant control.

Crown gall causes galls to form near the soil line or farther up the plant. Take out infected plants and do not replant in the same area for at least two years.

Willow scab attacks and kills young leaves within a very short time. The fungus enters twigs, kills back the young shoots and causes cankers. Olive green spore masses can be seen along the veins on the undersides of leaves. Another fungus, *Physalospora miyabeana*, attacks willow and the two fungi in combination cause willow blight. Prune out infected branches and use resistant species.

Black canker causes dark brown spots on the leaves. Whitish gray lesions with black borders appear on the twigs and stems. Prune out infected branches and use resistant species. Weeping willow appears to be resistant.

Many fungi cause cankers on willow and infected branches are pruned out. If the trunk is infected and girdled, the tree will die. Keep trees healthy by regular fertilization.

Many fungi cause leaf spots but are not serious enough to warrant preventive sprays. Rake up the fallen diseased leaves in the fall.

Powdery mildew causes a white coating on the leaves. The disease is usually not serious.

Rust causes yellow spots on the lower surface of leaves and, if severe, defoliation. Rake up and destroy leaves from diseased trees.

Tar spot causes black, raised spots on leaves which are harmless. Rake up and dispose of fallen leaves from diseased trees at the end of the growing season.