



# Amelanchier canadensis Shadblow Serviceberry<sup>1</sup>

Edward F. Gilman and Dennis G. Watson<sup>2</sup>

## INTRODUCTION

Downy Serviceberry is an upright, twiggy, multistemmed large shrub, eventually reaching 20 to 25 feet in height with a spread of 15 to 20 feet (Fig. 1). This North American native is usually the first to be noticed in the forest or garden at springtime, the pure white, glistening flowers some of the earliest to appear among the many other dull brown, leafless, and stillslumbering trees. The small white flowers are produced in dense, erect, two to three-inch-long racemes, opening up to a delicate display before the attractive reddish-purple buds unfold into small, rounded leaves. These leaves are covered with a fine, soft grey fuzz when young, giving the plant its common name, but will mature into smooth, dark green leaves later. Following the blooms are many small, luscious, dark red/purple, sweet and juicy, apple-shaped fruits, often well-hidden by the dark green leaves, and which would be popular with people were they not so quickly consumed by birds and other wildlife who seem to find their flavor irresistible.

# **GENERAL INFORMATION**

Scientific name: Amelanchier canadensis Pronunciation: am-meh-LANG-kee-er kan-uh-DEN-sis Common name(s): Shadblow Serviceberry, Downy Serviceberry Family: Rosaceae USDA hardiness zones: 4 through 7 (Fig. 2) Origin: native to North America Uses: container or above-ground planter; near a deck or patio; specimen




Figure 1. Young Shadblow Serviceberry.

**Availability:** somewhat available, may have to go out of the region to find the tree

<sup>1.</sup> This document is adapted from Fact Sheet ST-74, a series of the Environmental Horticulture Department, Florida Cooperative Extension Service, Institute of Food and Agricultural Sciences, University of Florida. Publication date: November 1993.

Edward F. Gilman, associate professor, Environmental Horticulture Department; Dennis G. Watson, associate professor, Agricultural Engineering Department, Cooperative Extension Service, Institute of Food and Agricultural Sciences, University of Florida, Gainesville FL 32611.

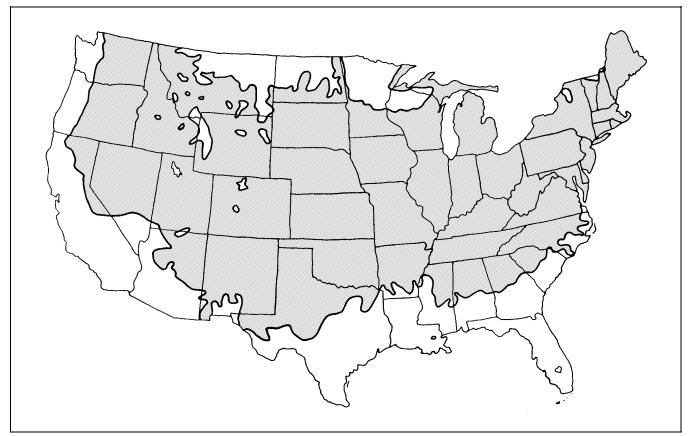


Figure 2. Shaded area represents potential planting range.

#### DESCRIPTION

Height: 20 to 25 feet
Spread: 15 to 20 feet
Crown uniformity: symmetrical canopy with a regular (or smooth) outline, and individuals have more or less identical crown forms
Crown shape: upright
Crown density: open
Growth rate: medium
Texture: fine

#### Foliage

Leaf arrangement: alternate (Fig. 3) Leaf type: simple Leaf margin: serrate Leaf shape: elliptic (oval); oblong Leaf venation: banchidodrome; pinnate Leaf type and persistence: deciduous Leaf blade length: 2 to 4 inches; less than 2 inches Leaf color: green Fall color: orange; red; yellow Fall characteristic: showy

#### Flower

Flower color: white Flower characteristics: spring flowering; very showy

#### Fruit

Fruit shape: round
Fruit length: < .5 inch
Fruit covering: fleshy
Fruit color: purple; red
Fruit characteristics: attracts birds; attracts squirrels
and other mammals; suited for human consumption; no
significant litter problem; showy</pre>

# **Trunk and Branches**

**Trunk/bark/branches:** bark is thin and easily damaged from mechanical impact; droop as the tree grows, and will require pruning for vehicular or pedestrian clearance beneath the canopy; routinely grown with, or trainable to be grown with, multiple trunks; not particularly showy; tree wants to grow with several trunks but can be trained to grow with a single trunk; no thorns

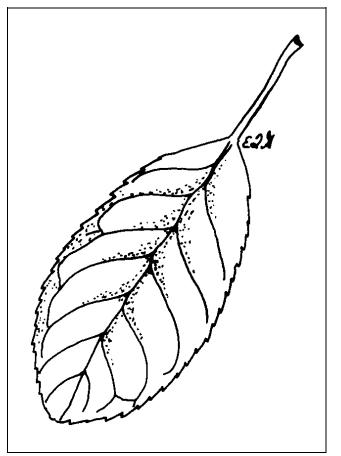


Figure 3. Foliage of Shadblow Serviceberry.

Pruning requirement: needs little pruning to develop a strong structure
Breakage: resistant
Current year twig color: brown
Current year twig thickness: thin

#### Culture

Light requirement: tree grows in part shade/part sun; tree grows in full sun Soil tolerances: clay; loam; sand; acidic; well-drained Drought tolerance: moderate Aerosol salt tolerance: moderate Soil salt tolerance: moderate

#### Other

Roots: surface roots are usually not a problem Winter interest: no special winter interest Outstanding tree: not particularly outstanding Invasive potential: little, if any, potential at this time Pest resistance: long-term health usually not affected by pests

#### **USE AND MANAGEMENT**

When the shortened days of autumn arrive, Downy Serviceberry is alive with a variety of colorful hues, from yellow and gold, to orange and deep red. Downy Serviceberry is ideal for planting in the naturalized garden where it can be allowed to spread by its naturally-suckering habit, or is striking when placed in the mixed shrubbery border where its brilliant white blooms and fall color stand out nicely against a background of evergreen shrubs. The light shade cast by the open crown makes the tree well-suited for planting as a specimen near the deck or patio.

With a native habitat of wet bogs and swamps, Downy Serviceberry should be grown in full sun or light shade on moist, well-drained, acid soil. Plants will rarely require any pruning or fertilizing, except if thinning of the multiple stems is desired to 'clean up' the bottom of the plant.

Propagation is by seeds after cold-stratification.

## **Pests and Diseases**

No pests or diseases are of major concern.